

Language Screen

LanguageScreen assesses children's language skills. It consists of four activities: Expressive Vocabulary, Listening Comprehension, Receptive Vocabulary and Sentence Repetition.

To use LanguageScreen you must connect your device to WiFi: follow the device instructions and liaise with your school IT officer if necessary.

To start assessing a child or resume a paused assessment you first need to scan the child's QR code. The QR codes are downloaded from your school account on oxedandassessment.com.

Each activity starts with an instruction display followed by a series of task displays. Try to assess each child in one sitting, but if interruptions are unavoidable an assessment can be paused and resumed later.

Using LanguageScreen



Ensure the **code** and **token** above match the ones on your sheet for the child you want to

PROCEED

assess.

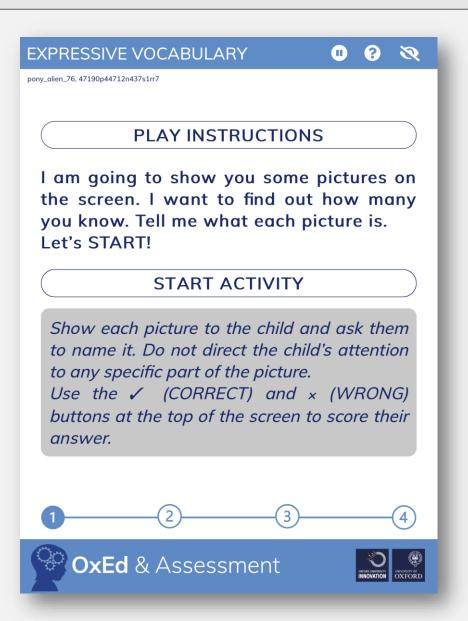
BACK

OxEd & Assessment


Using LanguageScreen

LanguageScreen has two kinds of displays

Examiner-facing displays - do not show to the child -



Child-facing displays - show to the child -



Examiner-facing displays - do not show to the child -



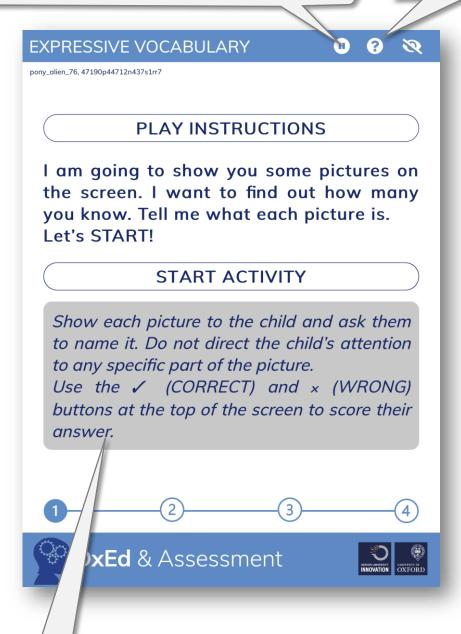
Instruction displays

- play instructions to the child
- start activity

Pause assessment before starting the activity



User Guide



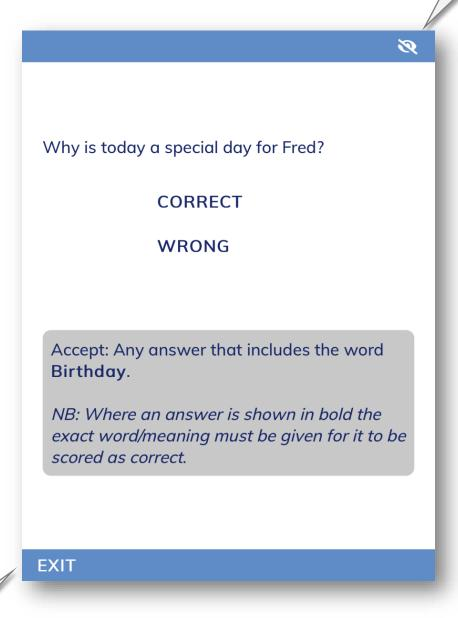
Grey boxes contain instructions for you to follow for each activity

Activity scoring displays

- play activity sound clips
- score answers

Blue border & no-show symbol






Exit activity

- discards data for the activity
- try to avoid exiting an activity

Child-facing displays - show to the child -

Expressive Vocabulary requires you to score answers



Receptive Vocabulary is automatically scored

Child taps the screen
or
Child points to chosen picture
and you tap the screen



Exit activity

- discards data for the activity
- try to avoid exiting an activity

Expressive vocabulary

- assesses the child's ability to name objects -

You score the answers

Go back one display

Wrong(x)

Correct (V)

24 objects which increase in difficulty. Ensure that you are familiar with the correct responses before you start assessing



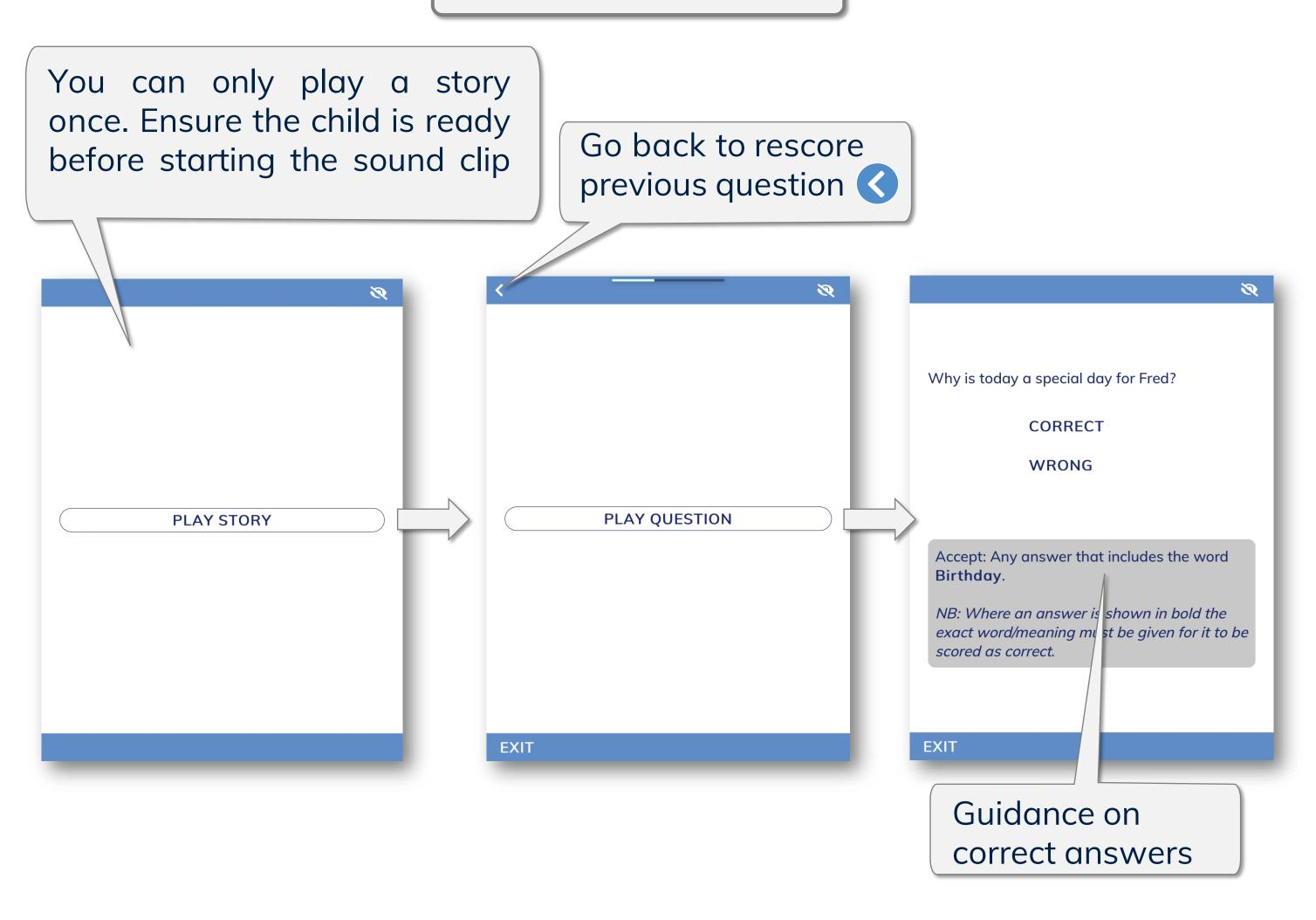
If necessary, prompt the child by asking: "What is it called?"

Display correct answer and examples of wrong answers

Listening Comprehension

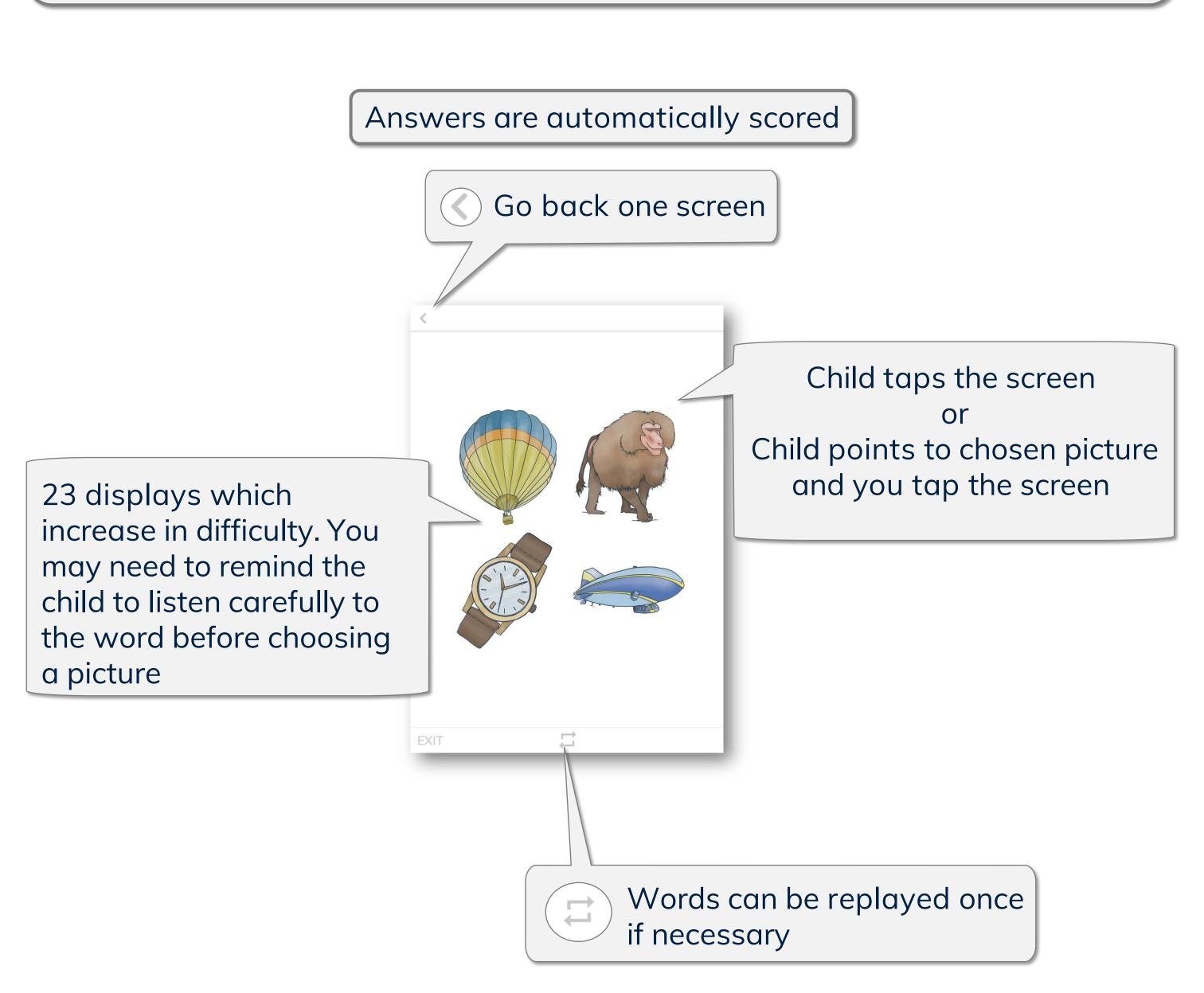
- assesses the child's ability to understand stories and make inferences -

You score the answers



Receptive vocabulary

- assesses the child's ability to understand spoken words -



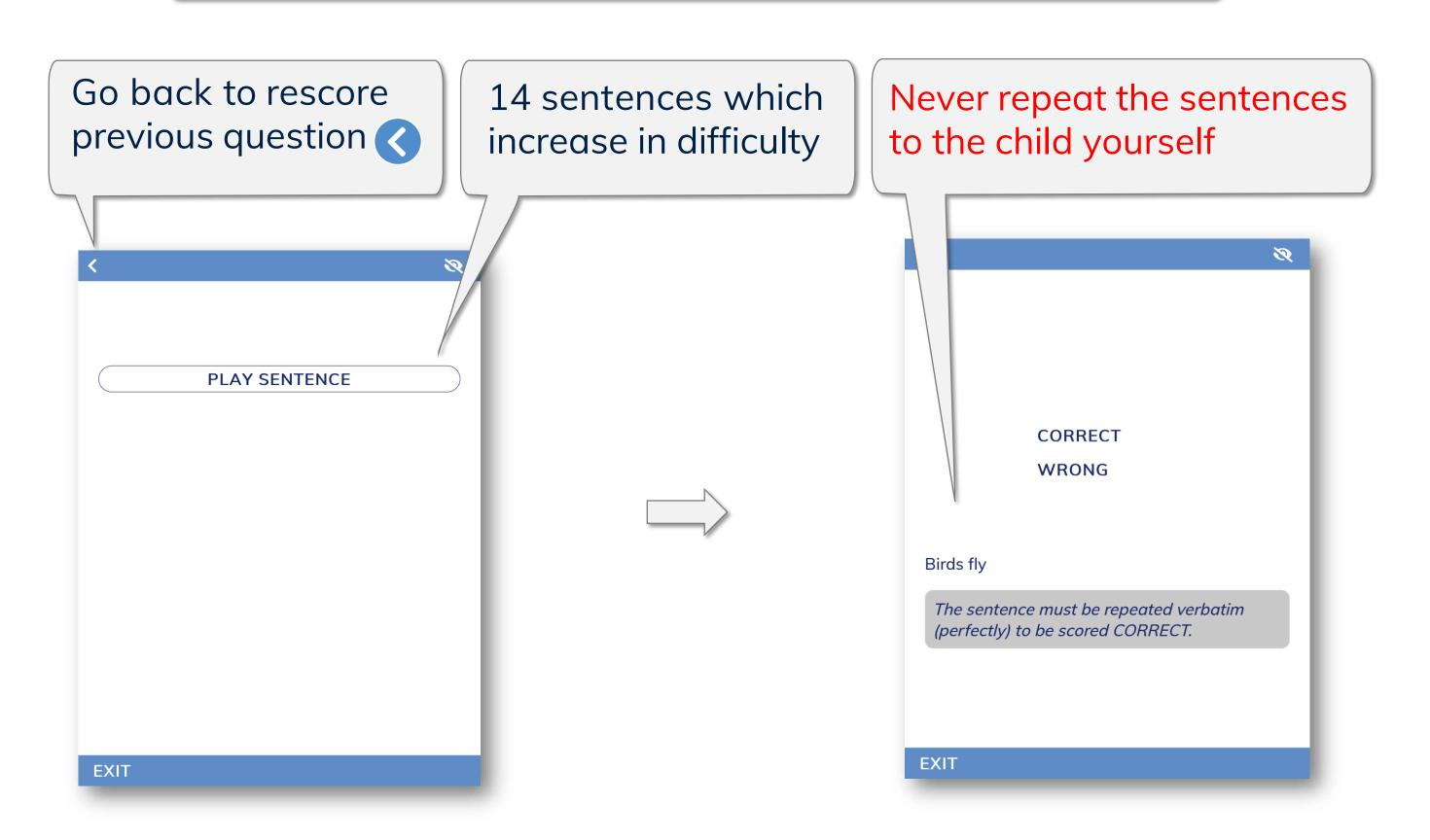
Sentence repetition



- assesses the child's ability to remember and repeat sentences -

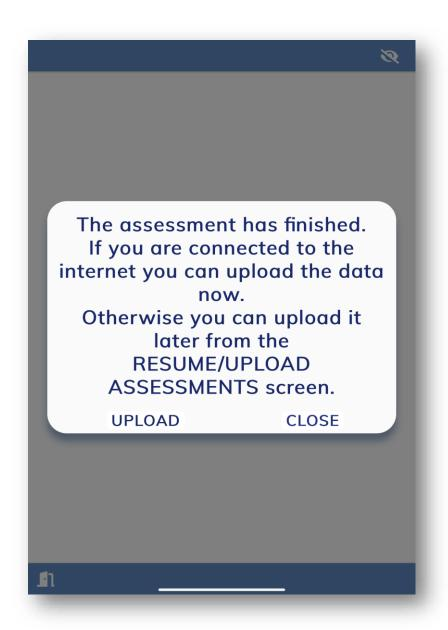
You score the answers

Sentences must be repeated exactly to be scored as correct



Completing an assessment





To conclude an assessment the data must be uploaded.

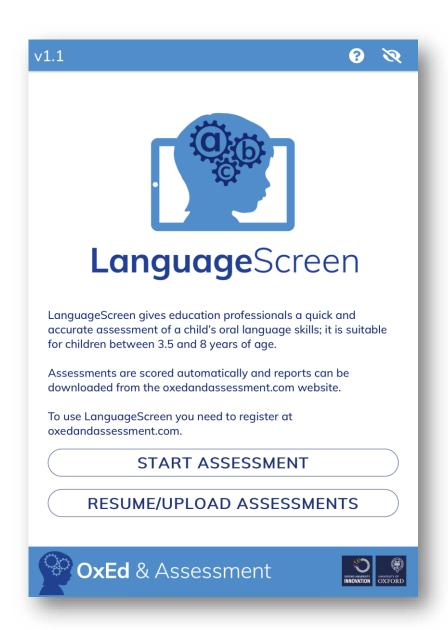
Upload data after each assessment if possible.

If required, the app can store up to ten completed assessments to upload later.



Incomplete assessments





You can only resume an assessment on the same device that it was started



Paused assessments resume from the start of a new activity

Exited or interrupted assessments resume from the start of the activity that was exited or interrupted /

Interrupted assessments should be rare but might occur if the device runs out of battery or if you accidentally close the app

